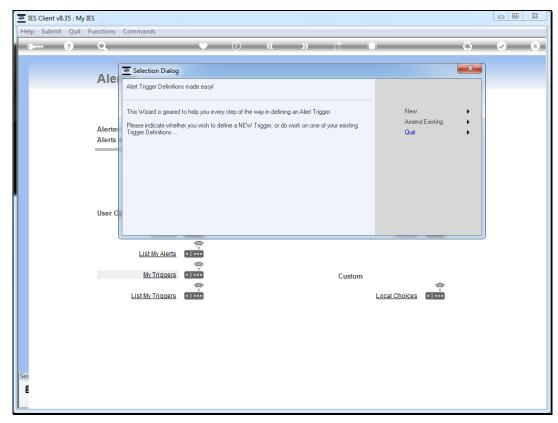
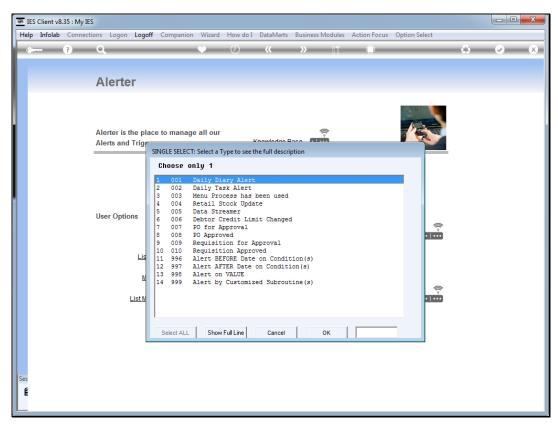
<u>e</u> 1	TES Client v8.35 : My IES																
Help	Infolab	Connection	s Logon	Logoff	Companion	Wizard	How do I	DataMarts	Busine	ss Modules	Action F	ocus	Option S	elect			
•		?	2	_	_	•	\bigcirc	~~		Î			-	_	- 6	~	×
		ŀ	lerte	r													
													CAN BE				
			l		e to manage								1				
			lerts and					Knowledge E	lase 💽				-5	N			
		=															
		U	ser Optio	ns						Ор	erations	Option	IS				
				M	Alerts	((• •						N	lanage	• • • • •			
					4	((r						-					
				List My	Alerts • • •	••											
				My Tr	iqqers • •	÷.				Cu	stom						
				List My Tr	iqqers 💶	((+						Local C	hoices				
			1		Iqueis							LUCALC	noices				
Ses																	
Ē																	
]

Slide 1

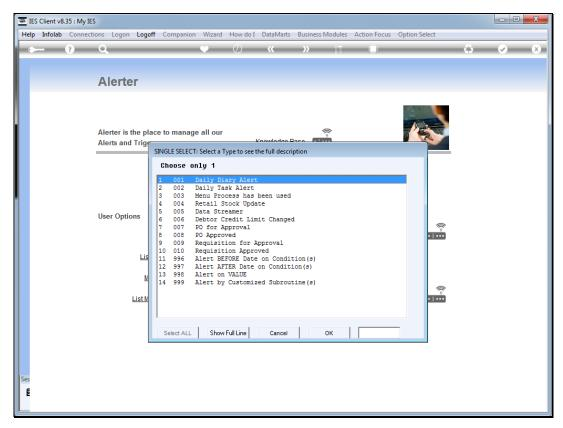
Slide notes: We will now do an example of how to set a trigger that will advise when our Purchase Order has been approved.









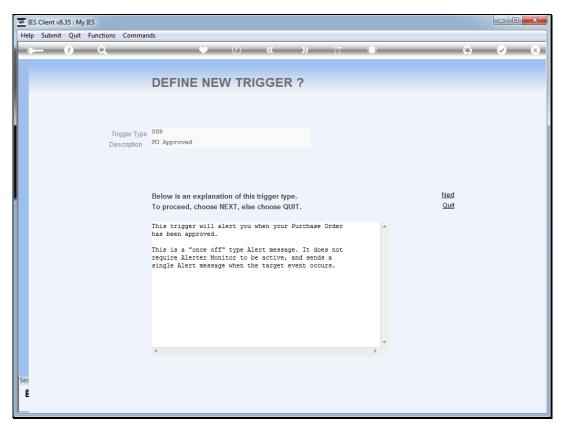




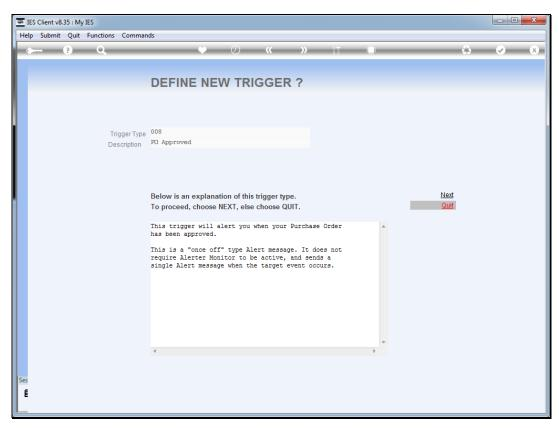


Slide 5

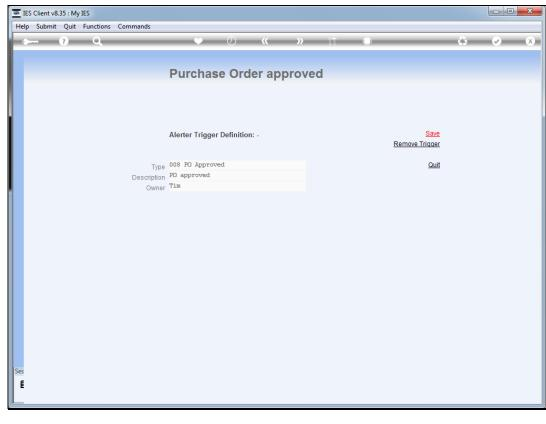
Slide notes: This trigger will alert when our Purchase Order has been approved.



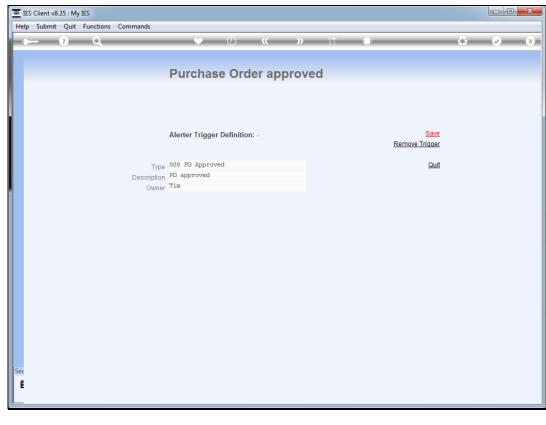




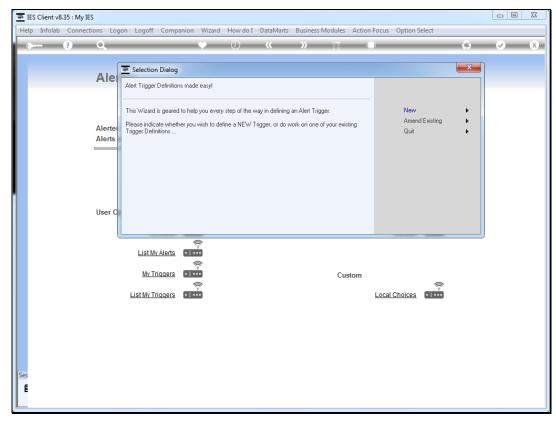














ES Client v8.35 : My IES			
Help Submit Quit Functions Commands			
۹ () Q	♥ () « »	iT 🕕	\$ 🗸 🕅
	Purchase Order approv	ved	
	Alerter Trigger Definition: -	Save Remove Trigger	
T	008 PO Approved	Quit	
Descrinti	PO approved	<u></u>	
Own	er Tim		
Ses	IES Client		



