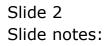
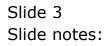


Slide notes: The KPI Budget capture option is used for Accounts that have not been updated from a Physical Budget procedure, and where a KPI is present for the Account, or simply to adjust a current KPI Budget.

Subnit Quit Functions			0) « » IT			
			· · · ·			<u> </u>
BUDGET: K	PI (key	performance	indicators)			
DODOLILI	u i (key	periormanee	mareators			
					Copy Previous	Initialiae
					Copy Plus	Spread
					Copy Minus	Totals
Ledger Code			Increase % 0.0		Increase %	Chad
			Decreme % 0.0	10	Decrease %	Bave
		1	<u> </u>			
Resource						
Key Pert Indicator						
						_
Budget		Jan 2010	rious Actuals			-
1	D.D0	Feb 2010	0.0D	D. D0 D. D0		-
3	0.00	Mar 2010	0_00	0.00		
4	D. D0	Apr 2010	0_00	D. 00		
5	D. D0	Hay 2010	0_00	D.00		
6	D. D0	Jun 2010	0_00	D.00		
7	D.00	Jul 2010	a_ap	D.00		
8	D.00	Aug 2010	a_ap	D.00		
9	D.D0	Sep 2010	0_00	D. 00		
10	D. D0	Oct 2010	0.00	D.00		
11	D. D0	Nov 2010	0.00	D. 00		
12	D.DO	Dec 2010	0_00	D.00		
						-
						-



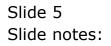
Subnik Quit Functions								
0 Q	_	¥	(J)	« »		_	0	
BUDGET: R		nerforma	nce indic	atore)				
BUDGET.	/LI (ve)	periorina	nce maic	atorsj				
								in Martine
							Copy Previous	Initialise
							Copy Plus	Spread
					0.00		Copy Minus	Totals
Ledger Code				Increase %	0.00		Increase % Decrease %	Chad Save
				Decrence %	0.00		Decrease 75	DIANE
			<u> </u>					
Resource			_					
Key Pert Indicator			_					
Budget			Previous	Art	tuals		1	
1	D.00	Jan. 2010		0.00		D. D0		-
2	D.00	Feb 2010		0.00		D. D0		
3	D.00	Mar 2010		0.00		D.DO		
4	D.00	Apr 2010		0.00		D.D0		
5	D.00	Hay 2010		0.00		D.DO		
6	D.00	Jun 2010		0.00		D.DO		
7	D.00	Jul 2010		0.00		D. D0		
D	D.00	Aug 2010		0.0D		D. D0		
10	D.D0	Sep 2010 Oct 2010		0.00		D.00		
11	D.00	Nov 2010		0.00		D.00		
12	D.00	Dec 2010		0.00		D. 00		
								-



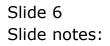
			T0 « »			
BUDGE	T: KPI (key	performance i	ndicators)			
					Copy Previous Copy Plus Copy Minus	Initialise Spread Totals
Ledger Code	851-00-222 RETAIL	COST OF SALES: BIVERSI	DE Increase % 0.00 Decrease % 0.00		Increase % Decrease %	Charl Save
		<u></u>	Z, Decrease is 0.00		CONTRACTOR	
Resource	ti hioney					
Key Pert Indicator						
Budget		Previo				-
1	0.00	Jan 2010	0.00	D. 00		_
2	D. D0 D. D0	Feb 2010 Mar 2010	0.00 0.00	D.00 D.00		
4	D.00	Apr 2010	0_00	D.00		
5	D.00	Ray 2010	0_00	D. 00		
5	D.D0	Jun 2010	0_00	D.00		
7	D. 00	Jul 2010	0_00	D. D0		
B	D. D0	Aug 2010	0_00	D. D0		
9	D. 00	Sep 2010	0_00	D. D0		
10	D. 00	Oct 2010	0_00	D. D0		
11	D.00	Nov 2010	0.00	D. D0		
12	D.00	Dec 2010	0.00	D.00		
						-

Slide notes: This is an example of an Account where we will not bother to do a KPI Budget, because there is not even a KPI listed for the Account.

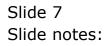
Subnik Quit Func						
	Q	U ()	(()) it		0	- (*)
BUDGE	T: KPI (kev	performance in	dicators)			
BOBOL		periorinanee in	anoanoroj			
					Copy Previous	Initialise
					Copy Plus	Spread
					Copy Minus	Totals
Ledger Code	851-00-222 RETAIL	COST OF SALES: BIVERSIDE	horense % 0.00		Increase %	Chad
		=	Decreme % 0.00		Decrease %	Save
			4			
Resource	N Noney					
Key Pert Indicator						
Budget		Previous	Actuals			-
1	D.00	Jan 2010	0_0D	D.00		_
2	D.00	Feb 2010	0.00	D.D0		
3	0.00	Mar 2010	0.00	0.00		
4	D.00	Apr 2010 May 2010	0.0D	D.00 D.00		
6	D. 00	Jun 2010	0.00	D.00		
7	D. 00	Jul 2010	0.00	D.00		
5	D. D0	Aug 2010	a_ap	D. DQ		
9	D. 00	Sep 2010	d_0D	D. 00		
10	D. D0	Oct 2010	0_0D	D. D0		
11	D.00	Nov 2010	a_ap	D.00		
12	D.00	Dec 2010	a_ap	D. D0		
						•



	9	_) () () () () () () () () () () () () ()	« »			6	
BUDGE	T: KPI (ke	y perform	ance indic	ators)				
							Copy Previous	Initialise
							Copy Plus	Spread
							Copy Minus	Totals
Ledger Code	85100222			Increase %	0.00		Increase %	Chad
				Decrense %	0.00		Decrease %	Bave
			۷					
	ti hioney							
Key Pert Indionion								
Budget			Previous	hert	nals.			
1	D.00	Jan 2010	P10/10128	0.00		D.D0		-
2	D. 00			0.00		D. D0		-
3	D. 00			0.00		D. D0		
4	D.00	Apr 2010		0.00		D.00		
5	D.00			0.00		D.00		
6	D.00			0.00		D.D0		
7	D.00			0.00		D.00		
B	D.00	-		0.00		D.D0		
9	D. 00			0.00		D. D0		
10	D. 00			0.00		D. D0		
12	D. DO			0.0D		D.00		
12	0.00	1 Dec 2010		0.00		0.00		
								-
								-



Subnik Quik Func								
	9		• 0	«(»)		_	6	 Image: Control of the second se
BUDGE	T: KPI (ke	ey perfor	mance indic	ators)				
							Copy Previous	Initialise
							Copy Plus	Spread
							Corry Minus	Totals
Ledger Code	70055031			Increase %	0.00		Increase %	Chad
Leager code				Decrease %	0.00		Decrease %	Bave
				Decrease %				
Resource	h honey							
Key Pert Indicator								
	_							
Budget			Previous	Ar	tuals			-
1	D.0			0_0D		D.00		_
2	D.0			0.00		D.00		
3	0.0			0.00		0.00		
4	D.0			0.0D		D.00		
5	D.0			0_00		D.00		
7	D.0			0.00		D.00		
5	D.0			0_00		D.00		
9	D. 0			0_00		D. D0		
10	D.0			0.00		D.00		
11	D.0	0 Nov 201)	0.00		0.00		
12	D.0	0 Dec 201)	0.00		D.00		
								-



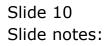
BUDGE	T: KPI (key	performanc	e indicators)			
					Copy Previous	Initialise
					Copy Plus	Spread
					Copy Minus	Totals
Ledger Code	700-55-031 FLANTS	INGI MAN HOURS STD	Increase %	0.00	Increase %	Chad
			Decrence %	0.00	Decrease %	Save
			\sim			
Resource	nhr Han Hour					
Key Pert Indicator	HB. Hectares					
Budget				uals		-
1	15.00	Jan 2010	0_00		0.00	_
2 0		Feb 2010	0.00		.00	
3	D. 00	Mar 2010	0_0D		0.00	
4	D.D0	Apr 2010	0.00		0.00	
5	D. D0 D. D0	May 2010 Jun 2010	0_0D 0_0D		0. DQ	
7	0.00	Jul 2010	0.00		0.00	
5	D.00	Aug 2010	0.00		0.00	
9	D. 00	Sep 2010	19.17		0.00	
10	D. 00	Oct 2010	19.17		0.00	
11	D. 00	Nov 2010	19.17		0.00	
12	D. D0	Dec 2010	19.17	1	0.00	
						-
	to BI Del					

Slide notes: And this is an example of an Account where we may do a KPI Budget, especially if it was not done by the Physical Budget, or if we want to adjust the Budget.

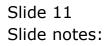
	I : KPI (Key	performance i	ndicators)			
					Copy Previous Copy Plus Copy Minus	initalise Spread Totals
Ledger Code	700-55-031 FLANTS	INGI MAN HOURS STD	Increase % 0.00		Increase %	Chad
			Decrease % 0.00		Decrease %	Save
		2	<u>_</u>			
Resource	như Han Hour					
Rey Pert Indicator	HB. Hectares					
Budget		Previo	u Actualu			-
1	15.00	Jan 2010	0.00	D.00		
z j		Feb 2010	D.00	0_00		
3	D.D0	Mar 2010	a_ap	D. D0		
4	D.D0	Apr 2010	0.00	D.00		
5	D.D0	Hay 2010	a_ap	D.00		
6	D.D0	Jun 2010	0.00	D.00		
7	D. D0	Jul 2010	0.00	D. 00		
8	D. DQ	Aug 2010	0.00	D. 00		
9	0.00	Sep 2010	19.17	D. D0		
10	D. DQ	Oct 2010	19.17	D.00		
12	D.D0 D.D0	Nov 2010 Dec 2010	19.17	D.00 D.00		
12	0.00	Dec 2010	19.17	0.00		

Slide notes: Capturing is the same as for all Budgets, while we capture KPI quantities here.

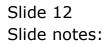
	4		« » IT		0	
BUDGE	T: KPI (key	performance ind	licators)			
					Copy Previous	Initialise
					Copy Plus	Spread
					Copy Minus	Totala
Ledger Code	700-55-031 FLANTI	NGI MANI HOURS STD	Increase % 0.00		Increase %	Chad
			Decrease % 0.00		Decrease %	Bave
		<u> </u>				
Resource	nlar Ban Hour					
Key Pert Indicator	HB. Hectares					
Budget		Previous	Actuals			-
1	15.00	Jan 2010	0.00	D. 00		_
2	D.00	Feb 2010 Mar 2010	0.00	D. DO D. DO		
3	D.00	Apr 2010	0.00	D.00		
5	D.00	May 2010	0_00	D. 00		
5	D.00	Jun 2010	0.00	D.00		
7	D. 00	Jul 2010	0.00	D. 00		
B	D.D0	Aug 2010	0_00	D. D0		
9	D.D0	Sep 2010	19.17	0.00		
10	D.D0	Oct 2010	19.17	D.D0		
11	D.D0	Nov 2010	19.17	D.D0		
12	D.00	Dec 2010	19.17	D.00		
						-
Nex Pre And 1	to Et Del					



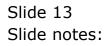
BUDGE	T: KPI (kev	performance inc	dicators)			
					Copy Previous	Initialise
					Copy Plus	Spread
					Copy Minus	Totals
Ledger Gode	700-55-031 FLANTI	NGI MAN HOURS STD	Increase % 0.00		Increase %	Chad
			Decrence % 0+00		Decrease %	Bave
Resource	nha Han Hour					
Key Pert Indionior	HB. Hectares					
Budget		Previous	Actuals			4
1	15.00	Jan 2010	a_ap	D.00		_
2	10.00	Feb 2010	0.00	D.00		
3	10.00	Mar 2010	0.00	D.00		
4 0	D. D0	Apr 2010	D. D0	0.00		
5	D. 00	May 2010 Jun 2010	0_0D	D. D0 D. D0		
7	D. 00	Jul 2010	0.00	0.00		
5	D. 00	Aug 2010	0.00	D.00		
9	D. D0	Sep 2010	19.17	D.00		
10	D. D0	Oct 2010	19.17	D. 00		
11	D. D0	Nov 2010	19.17	D. 00		
12	D. D0	Dec 2010	19.17	D.00		
						-
	o Et Del					



DUDGE	7. KOL ()					
BUDGE	T: KPI (Key	performance i	ndicators)			
					Copy Previous	Initialise
					Copy Plus	Spread
					Copy Minus	Totals
Ledger Gode	700-55-031 FLANTI	NGI MAN HOURS STD	Increase %	0.00	Increase %	Chad
			Decrence %	0.00	Decrease %	Save
		2	乙			
Resource	nhr Ban Hour					
Key Pert Indicator	HB. Hectares					
Budget		Previo	ur Art	uals		-
1	15.00	Jan 2010	0_0D	D.00		
2	10.00	Feb 2010	0.00	D.00		
3	10.00	Mar 2010	0.00	D.00		
4	D.D0	Apr 2010	0.00	D.00		
5	D.DQ D.DQ	May 2010 Jun 2010	0_0D 0_0D	D. D0	_	
5	0.00	Jul 2010	0_00	D.D0		
5	0.00	Aug 2010	0_00	D.00	_	
2	D.00	Sep 2010	19.17	D. 00		
10	D. D0	0ct 2010	19.17	D. 00		
11	D. D0	Nov 2010	19.17	D. 00		
12	D.D0	Dec 2010	19.17	D.00		
						-
and the second s	to Ed Del					



	Q	_	0	« »			0	 Image: A second s
BUDGE	T: KPI (key	perform	ance ind	licators)				
							Copy Previous	Initialise
							Copy Plus	Spread
							Copy Minus	Totals
Ledow Code	700-55-031 FLANTI	NGI MAN HOURS	9TD	Increase %	0.00		Increase %	Chad
			=	Decrease %			Decrease %	Bave
			<u></u> .					
Descurre	nha han Hour							
Key Pert Indicator	19. Hectares							
Budget			Previous	IES Client 🛛 🔀	Actuals			
1	15.00	Jan 2010		Budget Processed!		D.00		
z	10.00	Feb 2010		tranget Processed.		D.00		
3	10.00	Har 2010		06		D.D0		
4	D.00	Apr 2010				D.00		
5	D.00	Hay 2010		0.00		D.00		
6	D.00	Jun 2010		0.00		D.00		
7	D.00	Jul 2010		0_00		D.00		
в	D.00	Aug 2010		0.00		D.00		
9	D.00	Sep 2010		19.17		D.00		
10	D.D0	Oct 2010		19.17		D.00		
11	0.00	Nov 2010		19.17		D.00		
12	D.D0	Dec 2010		19.17		D.00		
								-



IES Client v0. 29 : My IES Ido Subrit: Out: Parcians Commands								
Hop South Que Fulk	1016 (01810105							
- t	<u>q</u>		0	(())			(1)	 × ×
BUDGE	T: KPI (key	performa	nce ind	icators)				
							Copy Previous	Initialize
							Copy Plus	Suread
							Copy Minus	Totals
Leday Code	700-55-031 FLANTI	NGI MAN HOURS ST	TD .	Increase %	0.00		Increase %	Chad
				Decrease %	0.00		Decrease %	
Resource	nhr Ban Hour							
Key Pert Indicator	HR Hectares							
Budget			Previous	Act	tuals			-
1	15.00	Jan 2010		0_0D		D.00		
2	10.00	Feb 2010		0.00		D.00		
3	10.00	Mar 2010		0_00		D. 00		
4	D.00	Apr 2010 May 2010		0.00		D.00		
6	D.00	Jun 2010		0_00		D.00		
7	D. 00	Jul 2010		0_00		D. D0		
B	D.D0	Aug 2010		0.00		D.00		
9	D.D0	Sep 2010		19.17		D.D0		
10	D.00	Oct. 2010		19.17		D.00		
11	D. D0	Nov 2010		19.17		D. 00		
12	D. D0	Dec 2010		19.17		D.00		
								-
								_
Sei								

