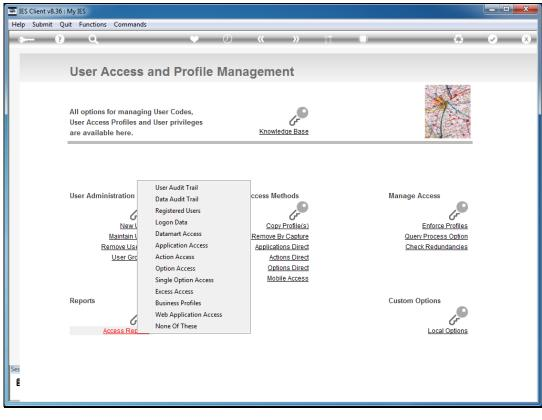
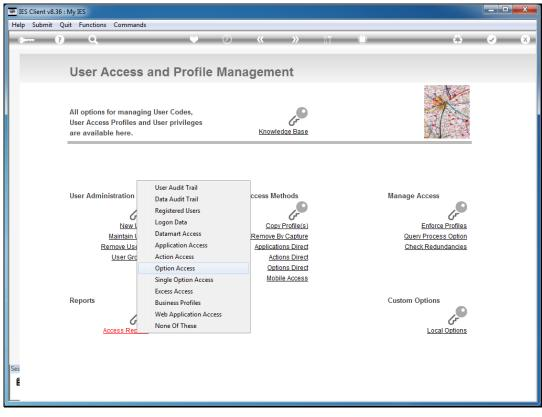


Slide notes: A User of Export Trade workflow will need access to a list of function points in the Module.









8	ES Client v8.36 : M	VIES			
He	p Submit Quit	Functions Commands			
		Q • 🖉 «	» IT 🛄) X
		IES REPORTS AND QUERIES: -	Lloor Instructions		
		IES REPORTS AND QUERIES	User instructions		
	NAME.	MENU ACCESS LISTING	5 - ADAPT DATA SELECTION (if prompts are propert)	
	NAME:		0: - ADAPT DATA SELECTION	How to define MY CHOICE	
	1: -	CHOOSE VERSION Versions		Restore I	Defaults
		System Version: Menu Access Lists	Selection Tip 1 User Code = ?	My Choice phant	-
	Report Version	System version, menu Access Lists	2 Application Key = ?	xport	
	2	CHOOSE SETTINGS			
		report v			
		FILE htm html file			
		04: Infolab 🗸			
	Report Header	Menu Access Lists			
		۰. ۲	Nex Pre Add Ins Ed Del		-
	3	CHOOSE DATA SELECTOR Change Selector	Hex Tre Hot ins Ed Ber		
	•••	fixed choice			
	Data Selector	u-a-approgs USER MENU OPTIONS ACCESS	6: - Record Select:	OPEN Records only CLOSED Records Only	
	4-	TO e-MAIL THE RESULTS Priority normal	Select:	 EITHER 	
	4	TO e-MAIL THE RESULTS Priority normal			
	Mail To				
	Mail Title	Menu Access Listing report by mail			
	wessage Body		7: - CHOOSE NEXT		Next
Ses					INCAL
E		٠			

Slide notes: The system User "phant" has a full access profile, from which we can discuss the various options.

8	ES Client v8.36 : N	y IES		
He	lp Submit Qui	Functions Commands		
-		Q • 0 «	>> 11 🛑 📢	3 🕢 🗙
		IES REPORTS AND QUERIES: -	liser instructions	
		IES REFORTS AND QUERIES	User mistractions	
	NAME:	MENU ACCESS LISTING	5 ADAPT DATA SELECTION (if prompts are prese	ent)
			5 How to define M	
	1: -	CHOOSE VERSION Versions		Restore Defaults
		System Version: Menu Access Lists	Selection Tip My Choice 1 User Code = ? phant	^
	Report versio	STROOM ALTICUL HOUR MOODE TIPOP	2 Application Key = ? xport	
	2: -	CHOOSE SETTINGS		
		t report t FILE		
		t FILE thm html file		
	Templat			
	Report Heade	Menu Access Lists		_
		4 F	Nex Pre Add Ins Ed Del	1 -
	3: -	CHOOSE DATA SELECTOR Change Selector		
	Data Oalaat	fixed choice , u-a-approgs USER MENU OPTIONS ACCESS	C Record O OPEN Reco	rds only
	Data Selecti		6: - Record C OPEN Reco Select: C CLOSED Re	
	4: -	TO e-MAIL THE RESULTS Priority normal	 EITHER 	
		Despatch By E-Mail Mail Drive *		
	Mail T Mail Titl) Menu Access Listing		
		report by mail		
Ses			7: - CHOOSE NEXT	Next
Ē				
		4		

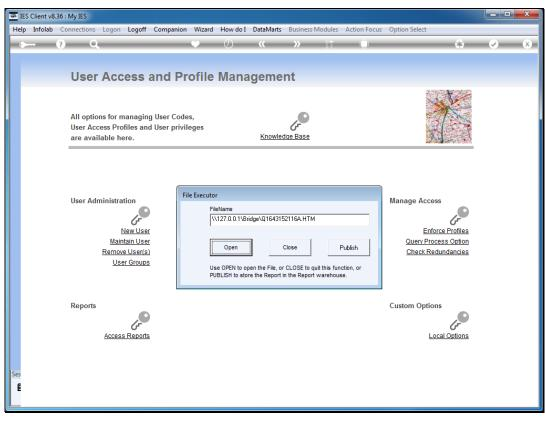


<u>e</u> 1	ES Client v8.36 : My	IES		
Hel	p Submit Quit	Functions Commands		
-	?	Q • 0 «	» ît 🛄	🗘 🔗 😣
		IES REPORTS AND QUERIES: -	User Instructions	
	NAME:	MENU ACCESS LISTING	5: - ADAPT DATA SELECTION (if pr	rompts are present)
	4.	CHOOSE VERSION Versions		How to define MY CHOICE Restore Defaults
			Selection Tip M	y Choice
	Report Version	System Version: Menu Access Lists	provide the second s	phant
	0.	CHOOSE SETTINGS	2 Application Rey - ?	ADDIC
	Z			
		report 🗸		
	OutPut File Type	FILE -		
	Template	04: Infolab 🗸		
	Report Header	Menu Access Lists		
		4 F	Nex Pre Add Ins Ed Del	1 🗖
	•.	CHOOSE DATA SELECTOR Change Selector		
	Data Selector	u-a-approgs USER MENU OPTIONS ACCESS	6: - Record Select:	C OPEN Records only C CLOSED Records Only
	4: -	TO e-MAIL THE RESULTS Priority normal Despatch By E-Mail Mail Drive *	Select:	© EITHER
	Mail To	Menu Access Listing		
		report by mail		
Ses			7: - CHOOSE NEXT	Next
Ê		۳ ۹		

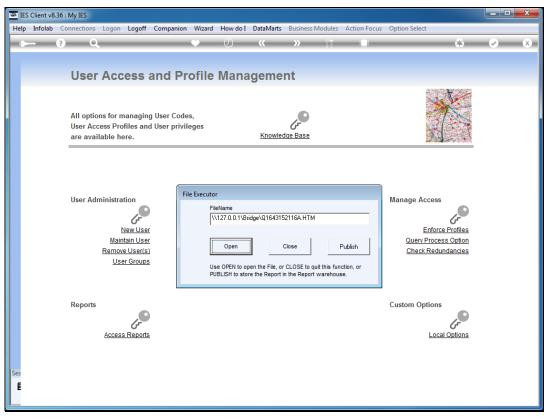




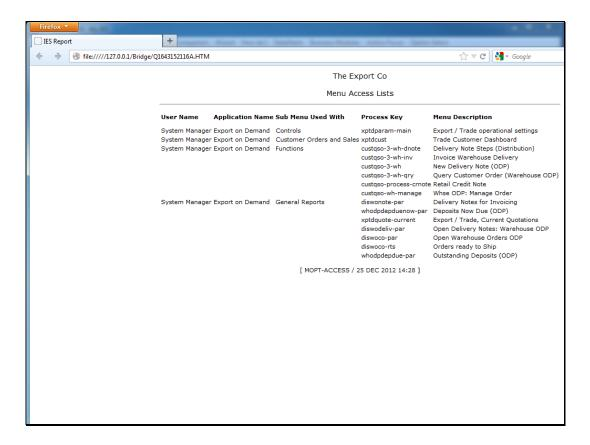




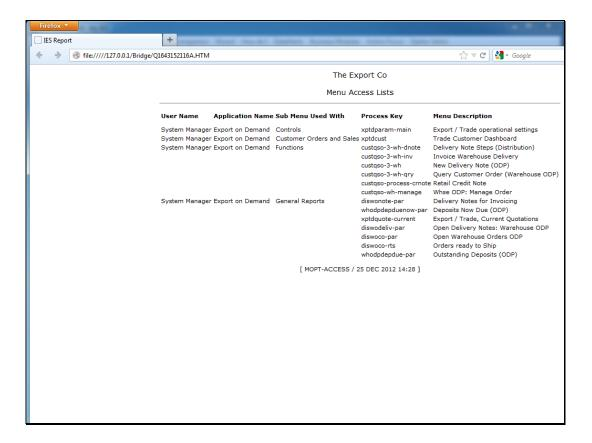








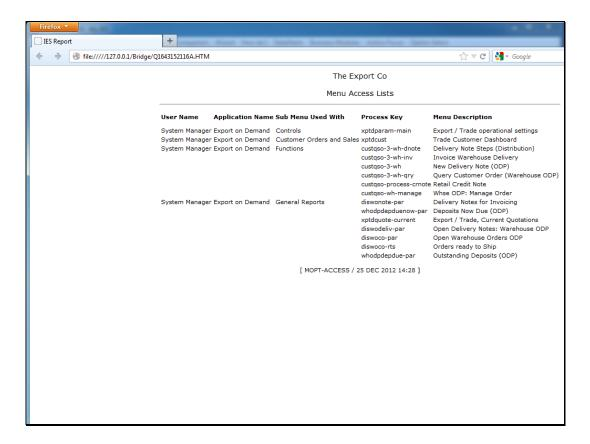
Slide notes: The Operational Settings option is not required for all Users, only the Administrator.



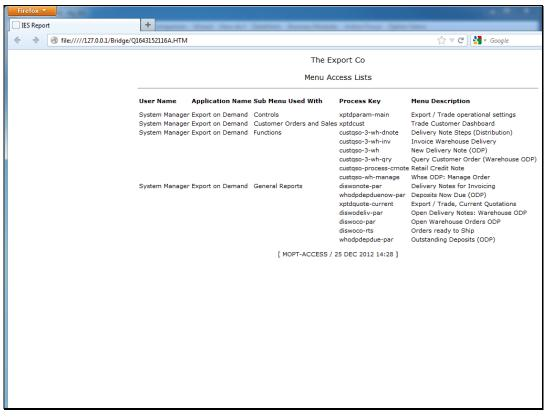
Slide notes: The Customer Dashboard option is a must - without it, there is little one can do at Export Trade.

Firefox Y				
IES Report	+ representational discussion	Seattern Ramon Western	a Antonina Spin	(max)
← → ④ file:////127.0.0.1/Brid	lge/Q1643152116A.HTM			🏫 マ 🖱 🚼 ד Google
	The Export Co			
		Menu Access Lists		
	User Name Application Nam	ne Sub Menu Used With	Process Key	Menu Description
	System Manager Export on Deman System Manager Export on Deman System Manager Export on Deman	d Customer Orders and Sale	xptdparam-main ss xptdcust custqso-3-wh-dnote custqso-3-wh-inv custqso-3-wh custqso-3-wh custqso-3-wh-qry custqso-process-crnoto custqso-wh-manage	Export / Trade operational settings Trade Customer Dashboard Delivery Note Steps (Distribution) Invoice Warehouse Delivery New Delivery Note (ODP) Query Customer Order (Warehouse ODP) a Retail Credit Note Whse ODP: Manage Order
	System Manager Export on Deman	d General Reports	diswonote-par whodpdepduenow-par xptdquote-current diswodeliv-par diswoco-par diswoco-rts whodpdepdue-par	Delivery Notes for Invoicing Deposits Now Due (ODP) Export / Trade, Current Quotations Open Delivery Notes: Warehouse ODP Open Warehouse Orders ODP Orders ready to Ship Outstanding Deposits (ODP)
		[MOPT-ACCESS /	25 DEC 2012 14:28]	

Slide notes: The Functions Action menu contain the options for processing the Sales Order steps, i.e. Delivery, Invoicing, etc. It depends on the workflow arrangements at the site whether the User will have all of these options or not.



Slide notes: The Report options will usually be available to all Users of Export Trade.



Slide 14 Slide notes: