

Slide notes: In this tutorial we learn about the utility for Inspection of File Data, checking for bad characters. When there are disallowed characters in the system data, whether due to bad data imports, power failure or other, this can cause problems on Reports and other functions in the system.







Slide notes: From the Systems Administration menu, we select File and Data Controls, and then we select Inspect File.

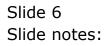
Help Infolab Connections Logon	Logoff Companion Wizerd How do] Det	aMarts Business Nodules Action	Focus Option Select	
	Selection Dialog Impect Data Quality in File The quiters is able to impect File Data in a or Typically your Data Files would / chould not o Characterize or other baid data under the ACC a File for which the Data chould be impected Hint: You may still choose between Impectio with SPACE [s].	ontain any Control 31 set. You may select Ifor bad Charactere.	NEXT Quit	:
Session Info: Tommy working in Ø Systems Autoinistration	IES BUSINESS (iestweiness)	Inspect File Data	8	⊘ 20030620 1653.56

Slide notes: The system explains what the File will be Inspected for.

IES Client(Q) v8.19 : My IES :					- - ×
Help (nfoleb Connections Logon	Logof <u>f ⊆</u> ompanion <u>W</u> eard Howdo	I DataMarta Duainese Modulea Action	Popus Option Select		
	Selection Dislog				X
	FindFilenane				
	This operation requires selection of a r	lata Be ruarse.		Finow The File Name Bearch For File Name	
	Please choose how you wish to identif	the life name.		Gui +	
					_
Seaston Info: Tommy working in It		9	_		
Systems Administration	Application Wenerd	B Inspect File Data	5	c	2009/06/20 16:53:53

Slide notes: Then we can select the Filename.

ł	112	S Client	(Q) v8.19	: My IES		[made=Z]								
							Moard B	jow da L	BabaMarba	Business Medules	Addon Postus	gation Select		
Γ														
L														
L														
	_	_			_	INESS [lands								
	۵	Systems	Administratik	81	5	Application	Waterd		ъ	Inspect File Data		54	S 2009/05/20	16:53:55



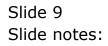
😹 IES Client(Q) v8.19 : Ny IES	: [mode-Z]					- IX
Help Infolab Connections Logon	Logoff Companion Wizard How do I	DataMarts Business Nodules Action F	Focus Option Select			
	Selection Dialog				X	
	Inspect Data Quality In File					
	You have selected "hdoos" as the file	to inspect.		Inspect Only Replace Bad Data	1	
	If you are not entirely sure whether this any characters outside the normal data the "no risk" option only to inspect, raft	file should contain range, firen please select er than replace data.		Què	•	
Session Info: Tommy working in II	5 805INES5 [iesbusiness]					
Systems Administration	Application Witzard	🍃 Inspect File Data	6		⊘ 2009/06/2	16:99:13

Slide notes: And the 1st and safe option is to Inspect only, without performing any replacing of data. If bad characters are indeed found, then we may consider whether to allow the system to replace such bad characters with harmless space characters.

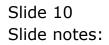
			(Q) v8.19													
н	elp 1	Infolab	Connectione	Legen	Lagaft	Companion	Mard	How go 1	BabaMarba	Business Mosluke	Action Popula	Option Se	dect			
								_				_				
								2	processi	ing progress		×				
										inspecting file: hilo	00					
												- 1				
1						DESS [and			8	have a first of a		-		-		10.01.02
	93	Agenc	Administratio	n	5	Application	PAgend		Ð	Inspect File Data		54		C	2009/05/20	10:54:02

Slide notes: The system performs the Inspection of all data in the target File.

		t(Q) v8.19															
H	lp [nfolab	Connectione	Logon	Lagaft	Companion	300 mard	How do I	DataMarta	Breine	a Modulaa	Adion 1	'pour (Option Select	±			
	4. Darows		<u>Dear</u>	ndar.		<u>Tree</u>		processi	ing prog			×		-			
-	anten Info	: Tommy wo	data a T		SPEC Deal												
		a Administratio			Application			8	Inspect P	ile Deba			5		(3) 2009/08	100 10	54:02
															•		



		(Q) v8.19													
Hei	p (Infolab	Connections	Legen	Lagaft	Sathaup	Minard	Flow qu I	DataMarta	Business Module	 Adion Posus 	Option Se	dect	_		
							1	processi	ing progress		×				
							ШE		inspecting file: hild						
											-11				
											-				
Ser	sion Info	Torony wo	daing in 1	es aus	NESS (and	usines)									
E	Systems	: Administradio	n	5	Application	Waterd		ъ	Inspect File Data		51			() 2009/06/07	16:54:05



😸 IES Client(Q) v8.19 : My IES :					- D X
Help Infolab Connections Logon	Logoff Companion Withard How do I	DataMarte Business Modules Action P	Focus Option Select		
	Selection Dialog			8	
	Inspect Date Quality In File				
	You have relected "HDOCS" as the file to	o impect.	Next		
	The system has inspected 12271 data re- suspect characters!	coido and returned a result of 0 records th	at contain		
Seaston Info: Tommy working in 20	Application Watand	B Inspect File Data	a	⊘ 2009	05.00 16:54:12

Slide notes: And in this case, we have a clean result. No bad characters have been found.



Slide notes: In most systems, there is never any need to use this option to Inspect the File Data.



Slide 13 Slide notes: