

Slide notes: The QM Database is an underlying platform that IES employs in it's operation. As such, we say that the QM Database service must be running for IES to work. On a Windows Server, the QM Database service is listed among other Windows Services.



Slide notes: It is useful to have a shortcut to Services on the Desktop of the Server, as shown here.



Slide notes: If there is no shortcut, then the Services may usually be found at Control Panel, Administrative Tools.



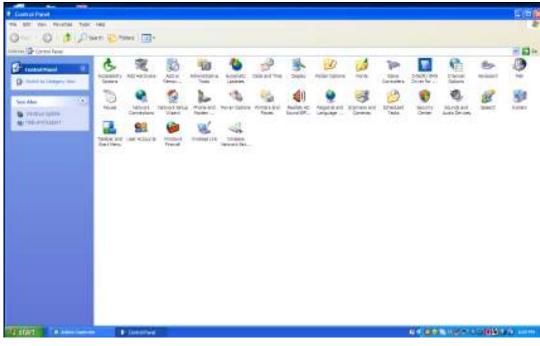








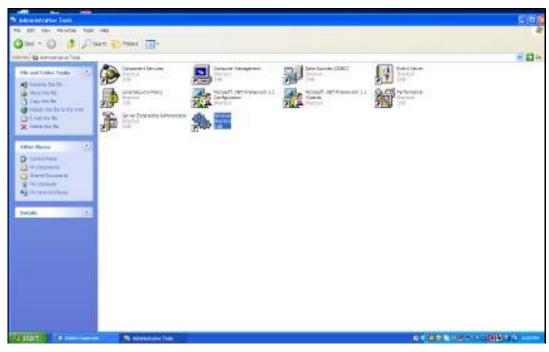
Slide 6 Slide notes:





W Advantage Tax					100
the str our revolut nor.	140				2
Q = 0 1 5 8	ett 🐑 Steel 🔟 -				
spress and a second second second					三日 -
Chine with Solida Lasting Chine with Solida Lasting Chine Witness Chine Witnes	Conserved low-any Second Second Second Second Second Sec	Sector Se	Rest Loren (DBC) (nump) (nump) (nump) (nump) (nump)	And a second sec	
Failed Paint	S annen fam.			61 60 M	STRUCTURE STRUCTURE

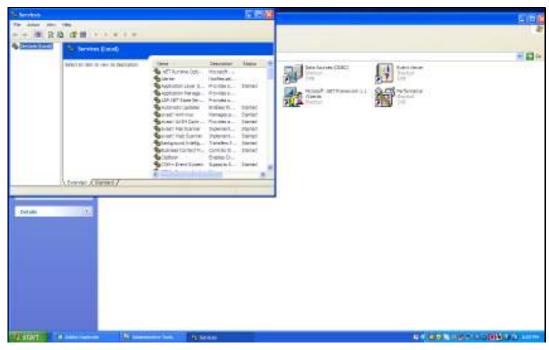
Slide 8 Slide notes: And here it is.



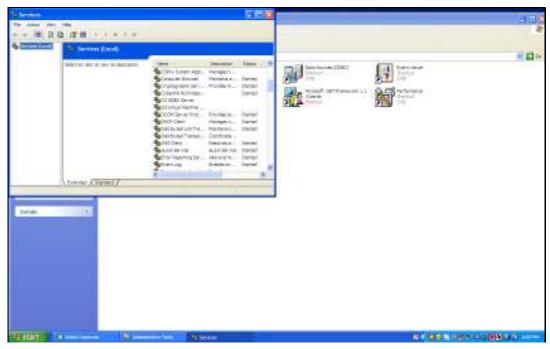


-		121-302	E.	5.00
the later of				2
A DESCRIPTION	An Arrites (Loce)			
(ALCONTRACTOR	1995	Service survivores and	- 1
	MARTIN MULTIN VER IN PRODUCT	Intel December Interact State Managet Managet Managet State State Managet	Not factor Sector Not factor Sector Note Sector Note Sector Note Sector Note Sector Note Sector Note Sector	
Perak	Ateros (Genet7			
1 101		-	an di sekan u	- 1000 and

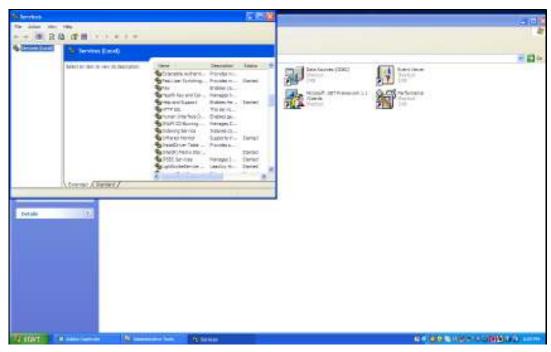
Slide 10 Slide notes: Scroll down to find the QM Service.



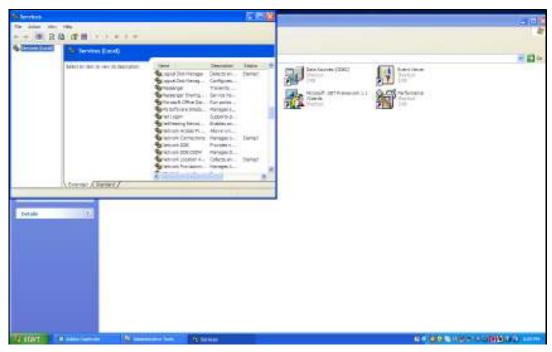
Slide 11 Slide notes:



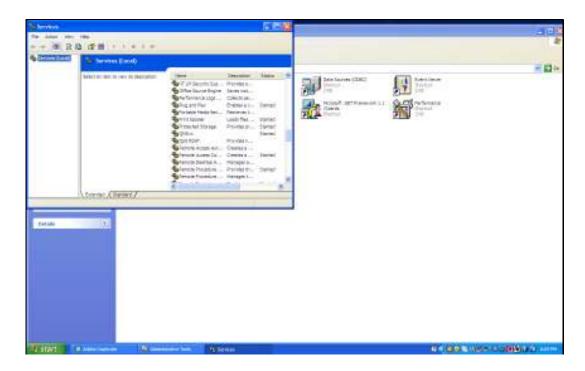
Slide 12 Slide notes:



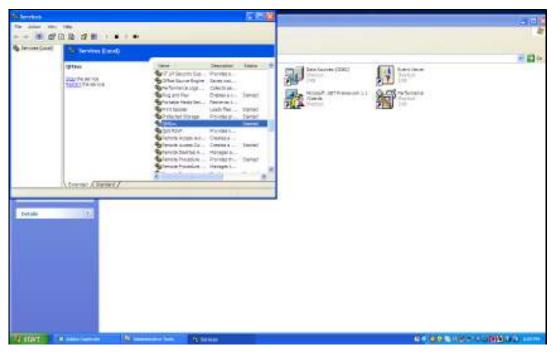
Slide 13 Slide notes:



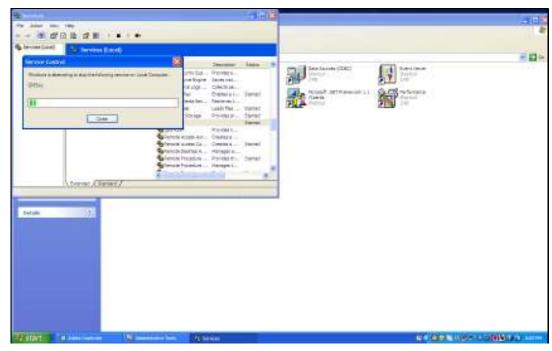
Slide 14 Slide notes:



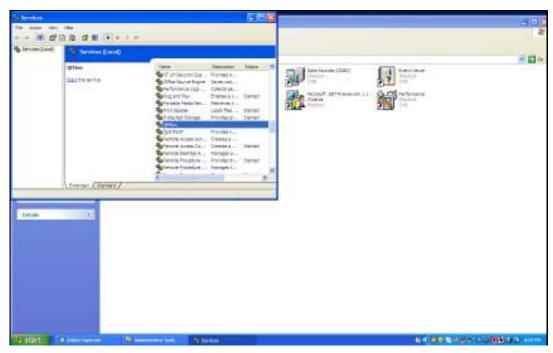
Slide notes: It's listed as QMSvc and it must be started to run, or stopped to stop the Service. It is a choice whether the Service is set as Automatic or Manual at the Service Properties. When the setting is Automatic, then the Service will be started automatically when the Server is booted, and shut down automatically when the Server is shut down. If the Service is set to Manual, then we need to start and stop it here.



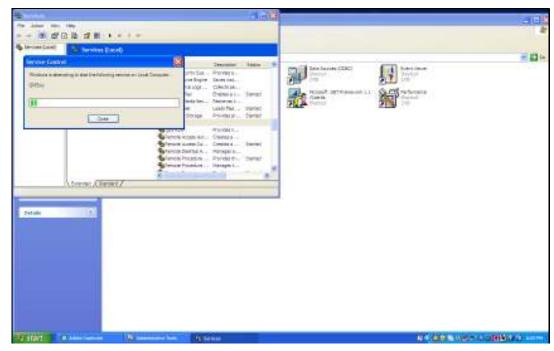
Slide 16 Slide notes:



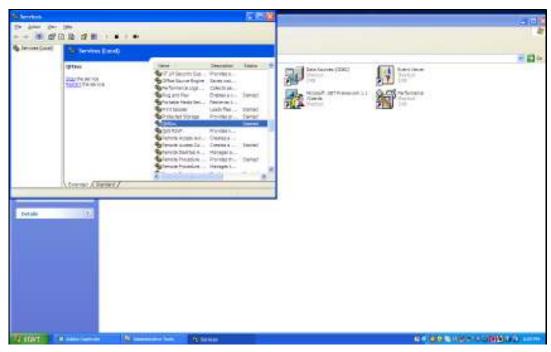
Slide 17 Slide notes:



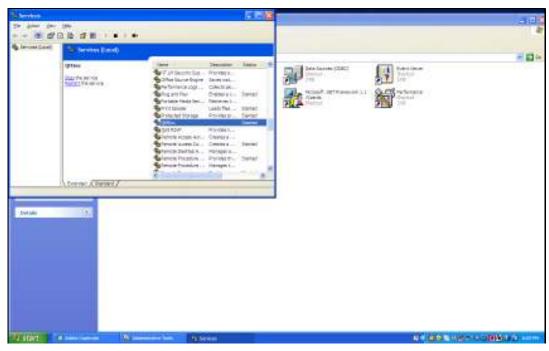
Slide 18 Slide notes:



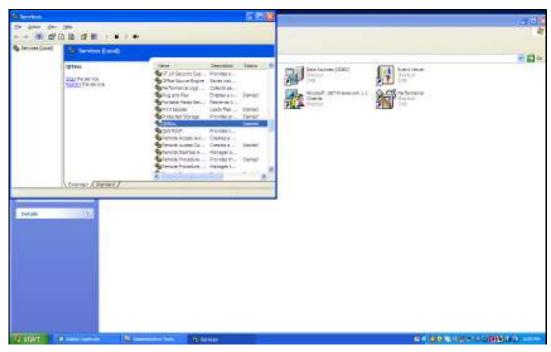
Slide 19 Slide notes:



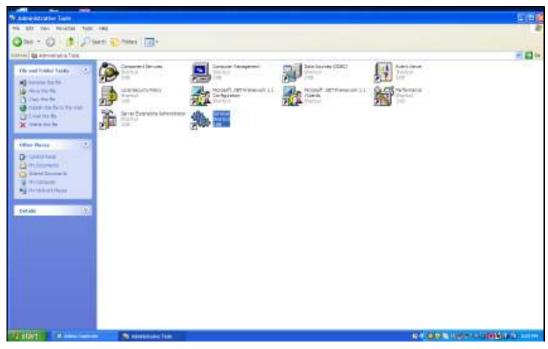
Slide 20 Slide notes:



Slide 21 Slide notes:



Slide 22 Slide notes:







Slide notes: So that is what is meant when we say that the QM Database Service must be running.